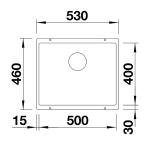
SUBLINE 500-U

Single bowl undermount sink

BLANCO

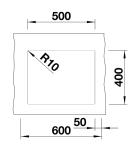
SUBLINE500UK5 Anthracite





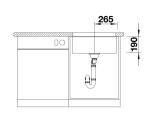
SUBLINE500UBK5 Black





SUBLINE500UGK5 Rock Grey





SUBLINE500UWK5 White





Key Features

Engineered In Germany

Every SILGRANIT™ design impresses with its timeless, straight lined bowl geometry which will suit all types of kitchen products and worktops.

Durability

SILGRANIT™ consist of 80% granite, which makes it unbeatably resiliant, extremely durable, scratch resistant, heat resistant, unbreakable and acid resistant.

Hygiene + Plus

A patented formula that acts as a shield against dirt and bacteria growth by an average of 98%.

Maximum bowl size

Due to the smallest possible radii of 10mm. it allows for a large sink area and a modern classy look.

Designer Wastes

No additional costs after purchase.

Rear Waste Position

Increases your storage space below the sink.

Specifications

Method of Installation:

Undermount

Cabinet Size:

60cm cabinet

Overall Dimensions:

530w x 460d x 190hmm

Cut-out Dimensions:

500w x 400d (refer to CAD drawing on the website for corner radii)

Bowl Capacity:

38 Litres

Standard Inclusion:

Designer Wastes

Integrated Overflow:

Warranty:

30 years

Accessories

Glass Cutting Board ANDCUTGCB

Plastic Drainer Tray BDRAINP

Wooden Chopping Board **BWCB**

Stainless Steel Outlet Cover

CAPFLOW

Stainless Steel Floating Grid

FLOATGSS

Stainless Steel Basket

SUBLINEBK

Stainless Steel Colander

SUBLINECOLSS