
Integrated Dishwasher, Sanitise

Series 7 | Integrated


Panel Ready

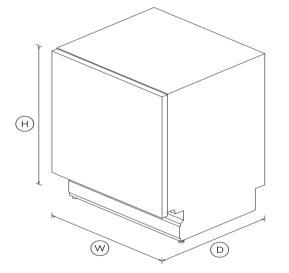


Designed to be integrated seamlessly into your surrounding cabinetry, with superior wash performance.

- Customise with your own front panel and handle to match your kitchen cabinetry
- Seven wash programs to suit any load, from Delicate to Heavy
- Quick, Sanitise and Extra Dry provide extra wash options

DIMENSIONS





FEATURES & BENEFITS

Seamless integration

Customise your dishwasher with a panel and handle matching your cabinetry, for a seamless finish in your kitchen.

Quick, Sanitise and Extra Dry options

The Quick wash modifier results in a faster clean, while maintaining wash performance. The Sanitise option provides extra protection, killing 99.9% of bacteria in the final rinse. The Extra Dry setting is perfect for plastic dishes.

FISHER & PAYKEL

Running at a very low decibel rating, this dishwasher does its job without making a fuss. The combination of clever technology and simple mechanics means greater reliability and superior wash performance.

A quality wash

The 3 stage filtration system delivers a superior clean. Cup racks, wine glass supports and utensil tray allow safe and easy cleaning of everyday items. A rinse aid indicator reminds you to top up for squeaky-clean dishes.

Flexible wash options

With 7 wash programs and Quick, Sanitise and Extra Dry modifiers, this dishwasher provides a cycle for every occasion including Auto, which automatically senses the optimal cycle for your dishes.

Simple to use

Designed to fit 15 place settings, the flexible racking system features a third sliding rack for cutlery and utensils. Features such as the floor light cycle indicator, LED interior light and time remaining display make this dishwasher simple to use.

SPECIFICATIONS

Accessories

Contemporary round handle	Part number 81645
Contemporary square fine	Part number 82099
Contemporary square handle	Part number 81794
Kickstrip	brackets for custom panel

Capacity and loading

Accommodates round plates	300mm
Adjustable height, foldable	•
Easy lift adjustable upper	•
Fold down tines	•

Full width cutlery/utensil tray	
Height adjustable rear wine	
Pitch adjustable tines Place settings	• 15
Consumption	
Energy rating	4 star
Energy usage	245kWh/year
Water rating (WELS)	5.5 star (WELS)
Controls	
Child lock	•
End of cycle beeps	•
Energy saving delay start	•
Floor light cycle feedback	•
Rinse aid indicator light	
Features	
Quiet operation	•
ThermoDry system	•
Three-stage filtration system	•
Variable wash pressure	
Performance	
Noise emissions	44dBA
Power requirements	
Amperage	10A

Product dimensions	
Depth	552mm
Height	820 - 880mm
Width	598mm

Warranty

Parts and labour	2 years

Wash Programs	
Auto	•
Delicate	•
Eco	•
Extra Dry	•
Fast	•
Half-load	•
Неаvy	•
Medium	•
Number of wash programs	7
Quick	•
Rinse	•
Sanitize	•
Wash modifiers	4

Water connection

Water pressure	0.1 Mpa - 1 Mpa
SKU	81201

TEST The product dimensions and specifications in this page apply to the specific product and model. Under our policy of continuous improvement, these dimensions and specifications may change at any time. You should therefore check with Fisher & Paykel's Customer Care Centre to ensure this page correctly describes the model currently available. ? Fisher & Paykel Appliances Ltd 2020

FISHER & PAYKEL

Other product downloads available at fisherpaykel.com

- ↓ Quick Start Guide
- Service & Warranty
- ▲ Installation Guide
- → Data Sheet Integrated Dishwasher



A PEACE OF MIND SALE

24 Hours 7 Days a Week Customer Support

T 1300 650 590 **W**www.fisherpaykel.com